


SMD CRYSTAL OSCILLATOR



• D7SX Series 7050 OSC



FEATURES

- Tri-State Enable/Disable
- TTL/HCMOS compatible
- Tape and Reel
- 5.0V, 3.3V, 2.8V(2.5V), 1.8V option
- Networking and base station applications

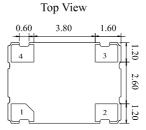
Electrical Specifications

Parameter		Condition	D7SX			
Frequency Range	F0		1~100MHz	1~156.25MHz		
Frequency Stability*		All Condition	±25ppm, ±50ppm, ±100ppm			
Operating Temperature Range	Topr		-20°C~+70°C(-40°C~+85°C option)			n)
Storage Temperature Range	Tstg		-55°C~+125°C			
Power supply Voltage	V_{DD}		5.0V+/-10%	3.3V+/-10%	2.8V+/-10%	1.8V+/-10%
Supply Current	Idd	1MHz to 9.999MHz	15mA Max	8mA Max	7mA Max	6mA Max
		10MHz to 34.999MHz	20mA Max	10mA Max	8mA Max	7mA Max
		35MHz to 49.999MHz	35mA Max	25mA Max	20mA Max	15mA Max
		50MHz to 156.25MHz	40mA Max	35mA Max	30mA Max	25mA Max
Output Symmetry	Sym	At 1/2Vdd	40/60%(45/55% Option)			
Rise time	Tr	$10\% V_{DD} \sim 90\% V_{DD}$	6 nS Max	6 nS Max	7 nS Max	8 nS Max
Fall Time	T_{f}	$90\% V_{DD} \sim 10\% V_{DD}$	6 nS Max	6 nS Max	7 nS Max	8 nS Max
Output Voltage	V_{OH}		90% Vdd Min			
	V_{OL}		10% Vdd Max			
Output Load HCMOS Load			15pF Typ.			
Start Time	Ts		10mS Max			
Stand-by Function			Yes			
Aging(First Year)		25℃ ±3℃	±2ppm Max			
Pin 1,tri-state function			Pin 1=H or openOutput active at pin 3			
1 III 1,ti1-state function			Pin 1=Lhigh impedance at pin 3			
Packing Unit		1000pcs/reel				

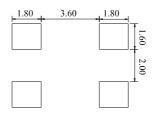
^{*}Include: 25°C tolerance, operating temperature range, input voltage change, aging, load change, shock and vibration

Mechanical Dimensions(mm)





Recommended Solder Pattern



Pin	Connection
#1	Tri-State
#2	GND
#3	Output
#4	V_{DD}

^{***}Note: 0.01uF bypass capacitor should be placed between VDD(Pin4) and GND(Pin2) to Minimize power supply line noise